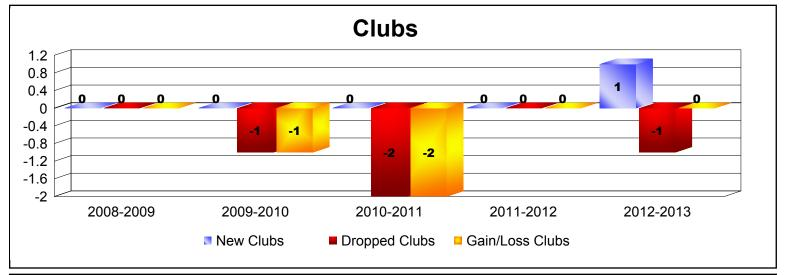
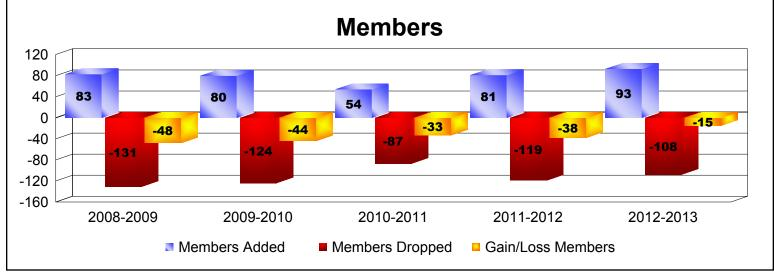
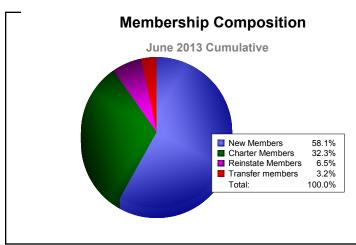
District 31 B

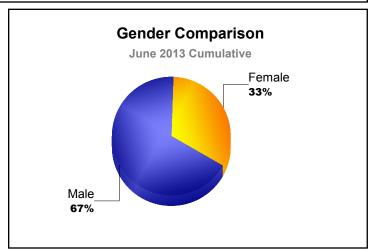
As of June 2013 Cumulative

Year	New Clubs	Dropped Clubs	Gain/ Loss Clubs	New Members	Charter Members	Reinstate Members	Transfer Members	Total Member Added	Total Members Dropped	Gain/ Loss Members
2008-2009	0	0	0	76	0	6	1	83	-131	-48
2009-2010	0	-1	-1	66	0	3	11	80	-124	-44
2010-2011	0	-2	-2	48	0	2	4	54	-87	-33
2011-2012	0	0	0	76	0	1	4	81	-119	-38
2012-2013	1	-1	0	54	30	6	3	93	-108	-15
Average	0	-1	-1	64	6	4	5	78	-114	-36









MBR0065 Page 1 of 1 9/12/2013 11:19:13AM